

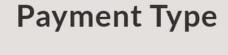
How To Pay with PayPro Through Mobile Banking App











Existing Biller



## Category

Utility



## **New Biller Name**

Select



payp



**PayP**ro

# **Payment Amount**

**PKR0.00** 

**View Limits** 



Cancel




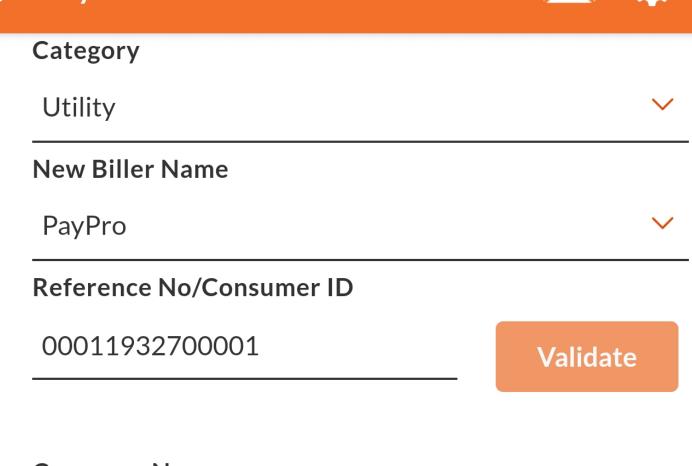












**Consumer Name ADIL-[BUSINESS NAME]** 

**Billing Month NOV 2019** 

**Bill Due Date** 23 Nov 2019

Payable by Due Date 150.0

Payable after Due Date 150.0

**Status UnPaid** 

















Billing Month NOV 2019

Bill Due Date 23 Nov 2019

Payable by Due Date 150.0

Payable after Due Date 150.0

Status UnPaid

**Pay From** 

09230010019288720014

V

**Payment Amount** 

PKR150.00

**View Limits** 



Pay



Cancel







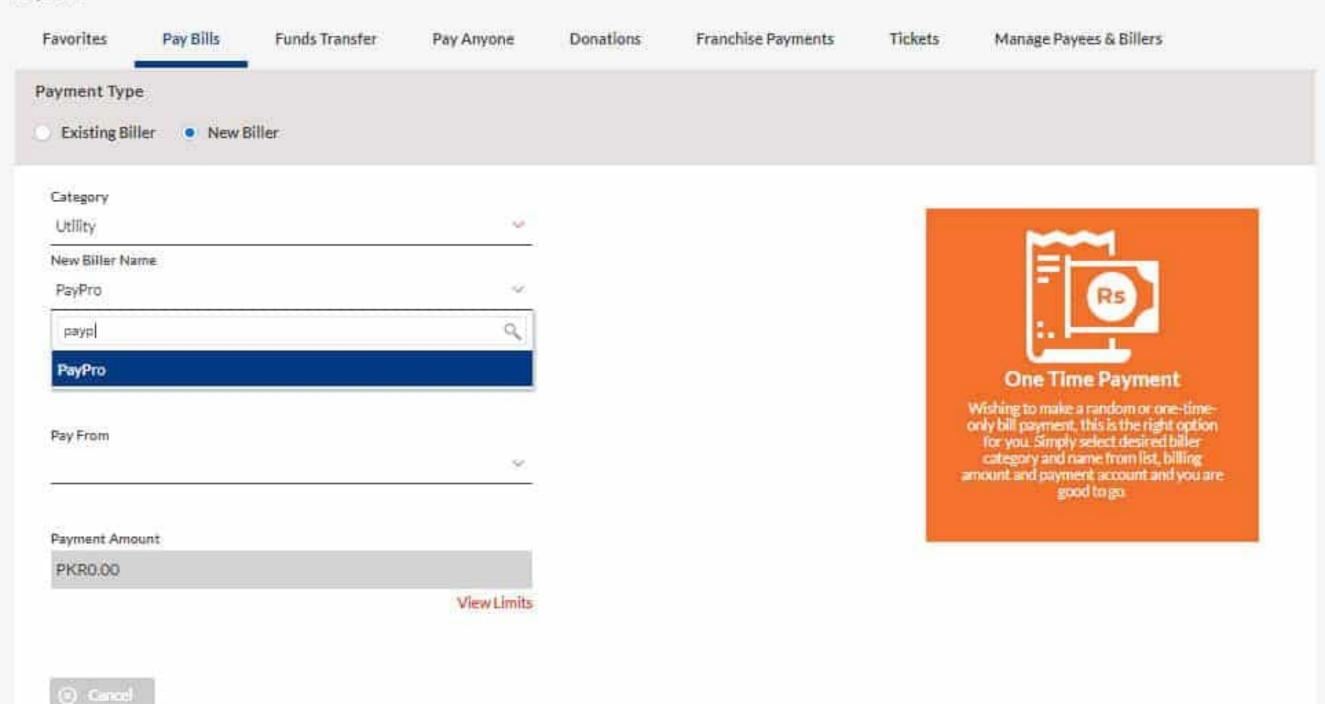


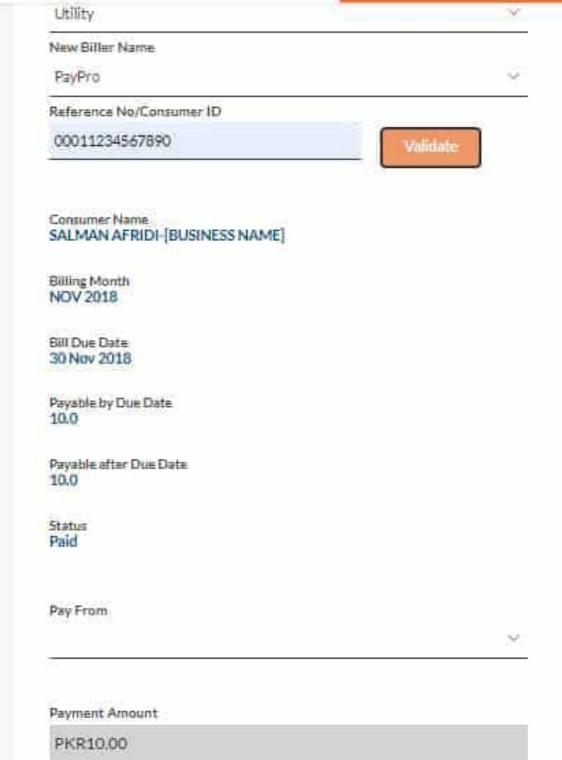




How To Pay with PayPro Through Internet Banking Portal

### Pay Bills







Wishing to make a random or one-timeonly bill payment, this is the right option for you. Simply select desired biller category and name from list, billing amount and payment account and you are good to go.

#### Consumer Name ADIL-[BUSINESS NAME]

Billing Month NOV 2019

Bill Due Date 23 Nov 2019

Payable by Due Date 150.0

Payable after Due Date 150.0

Status UnPaid

Pay From



Payment Amount

PKR150.00

View Limits





Wishing to make a random or one-timeonly bill payment, this is the right option for you. Simply select desired biller category and name from list, billing amount and payment account and you are good to go.